

## LARIMER COUNTY BOARD OF COUNTY COMMISSIONERS



(From left) Jody Shadduck-McNally, District 3; John Kefalas, District 1; Kristin Stephens, District 2

#### COMMISSIONERS MESSAGE

The Larimer County Board of Commissioners and our staff have worked hard to craft a budget that responds to increasing demand for services, recovers from unprecedented disasters, takes account of uncertain economic conditions, and invests in capital projects that will enhance social equity in the community and offer better essential services to our residents, even more effectively.

## LARIMER COUNTY ELECTED OFFICIALS

As of December 14, 2022



Bob Overbeck
Assessor



Angela Myers

Clerk &

Recorder



Gary Darling
Coroner



Gordon McLaughlin
District Attorney



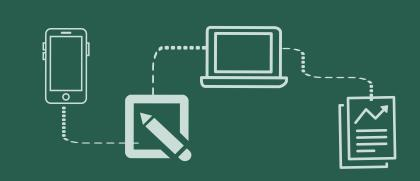
Justin Smith
Sheriff



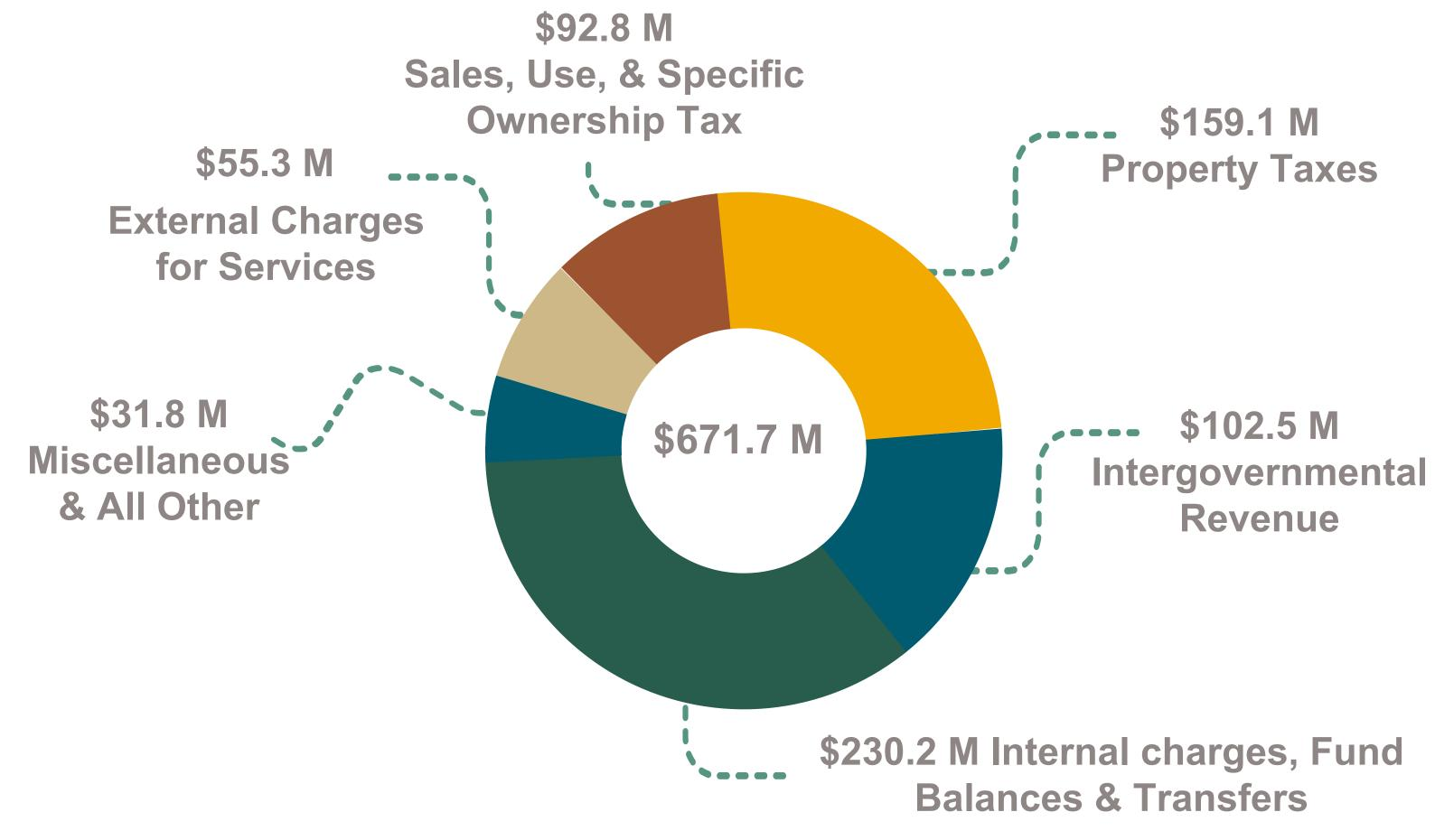
Chad Washburn Surveyor



**Irene Josey**Treasurer

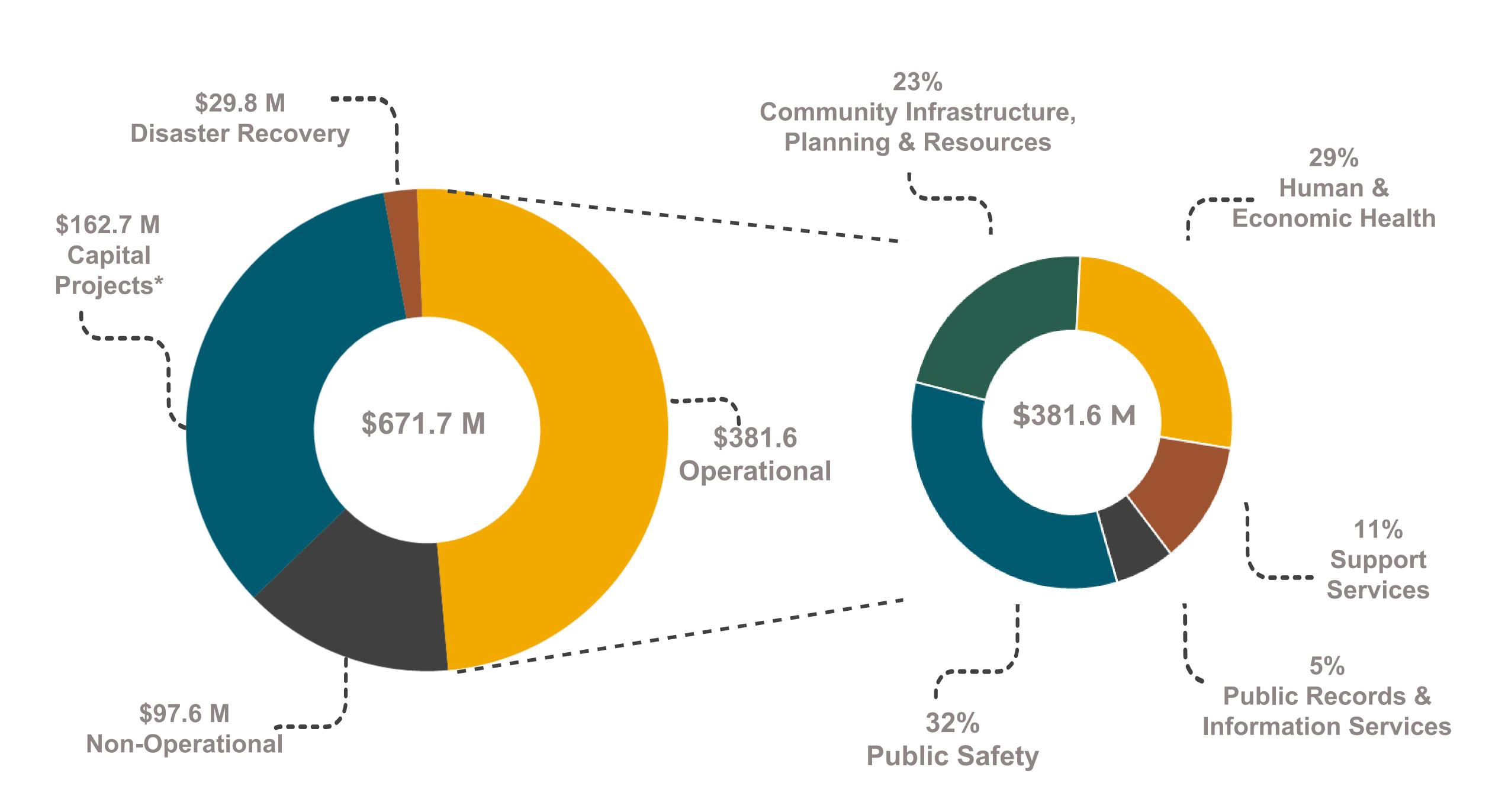


### 2023 ADOPTED SOURCES OF FUNDS\*



\* These funding sources include all revenue in the total adopted budget

#### 2023 ADOPTED USES OF FUNDS



<sup>\* =</sup> Includes \$3 million in inter-fund capital transfers

## LARIMER COUNTY 2023 BUDGET BRIEF



# 2023 Tax Levy Summary

Mill levies are set by each taxing authority. The tax actually paid depends on the location and value of the property. This example is for a median-priced home in Fort Collins.

Start with your home's appraised value :

Example = \$580,000



Next, determine your property's <u>assessed</u> value [appraised value] x 7.15% \$580,000 x 7.15% = \$41,470



Multiply the assessed value by the mill levy and divide by 1,000 to calculate the annual property tax:

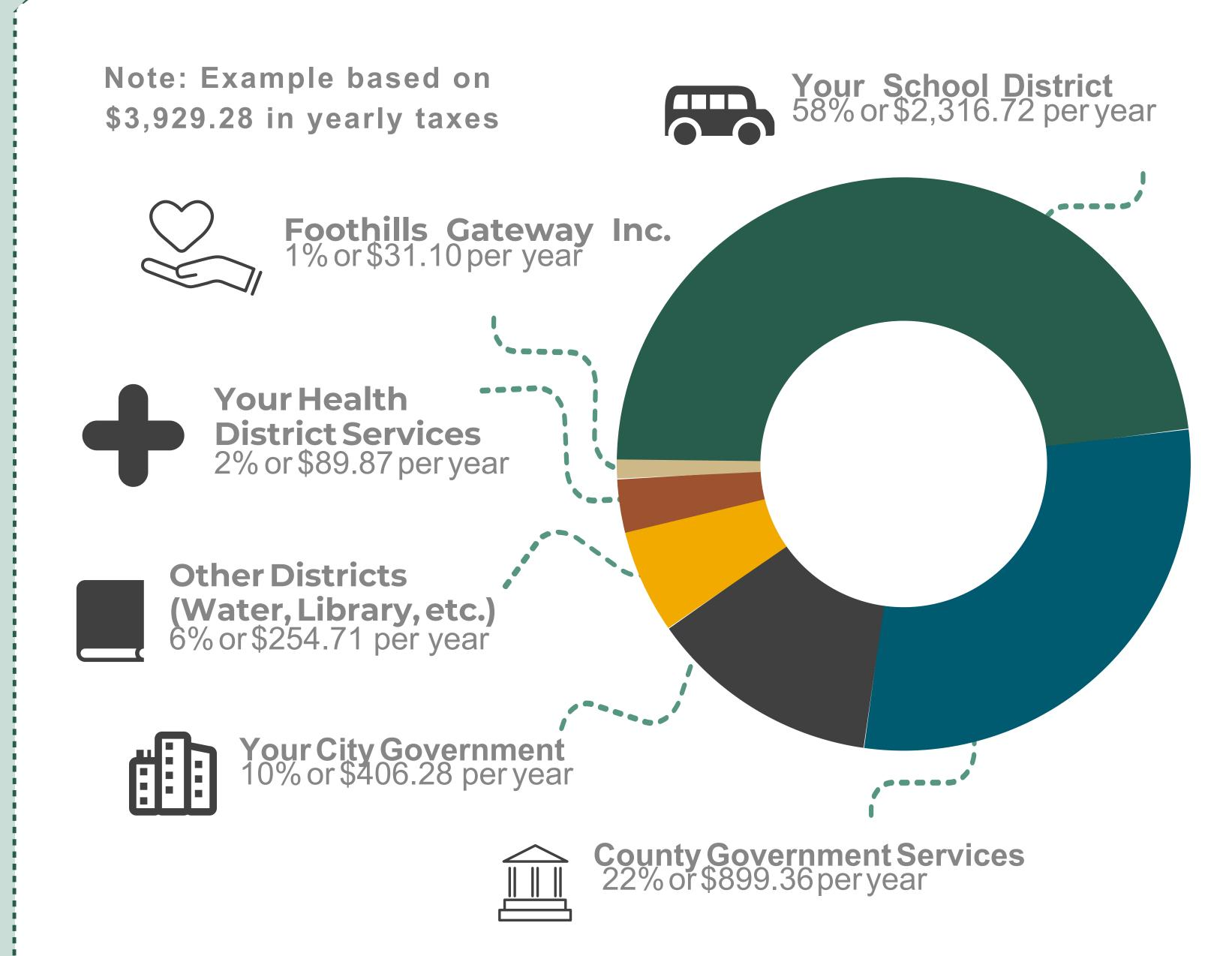
 $$41,470 \times 96.407 / 1,000 = $3,998.00$ 



Larimer County's share is 22% or \$899.36 per year

(Excludes Foothills Gateway Inc.)

#### WHERE DOES YOUR PROPERTY TAX MONEY GO?



#### MILL LEVY OF TAXING AUTHORITY

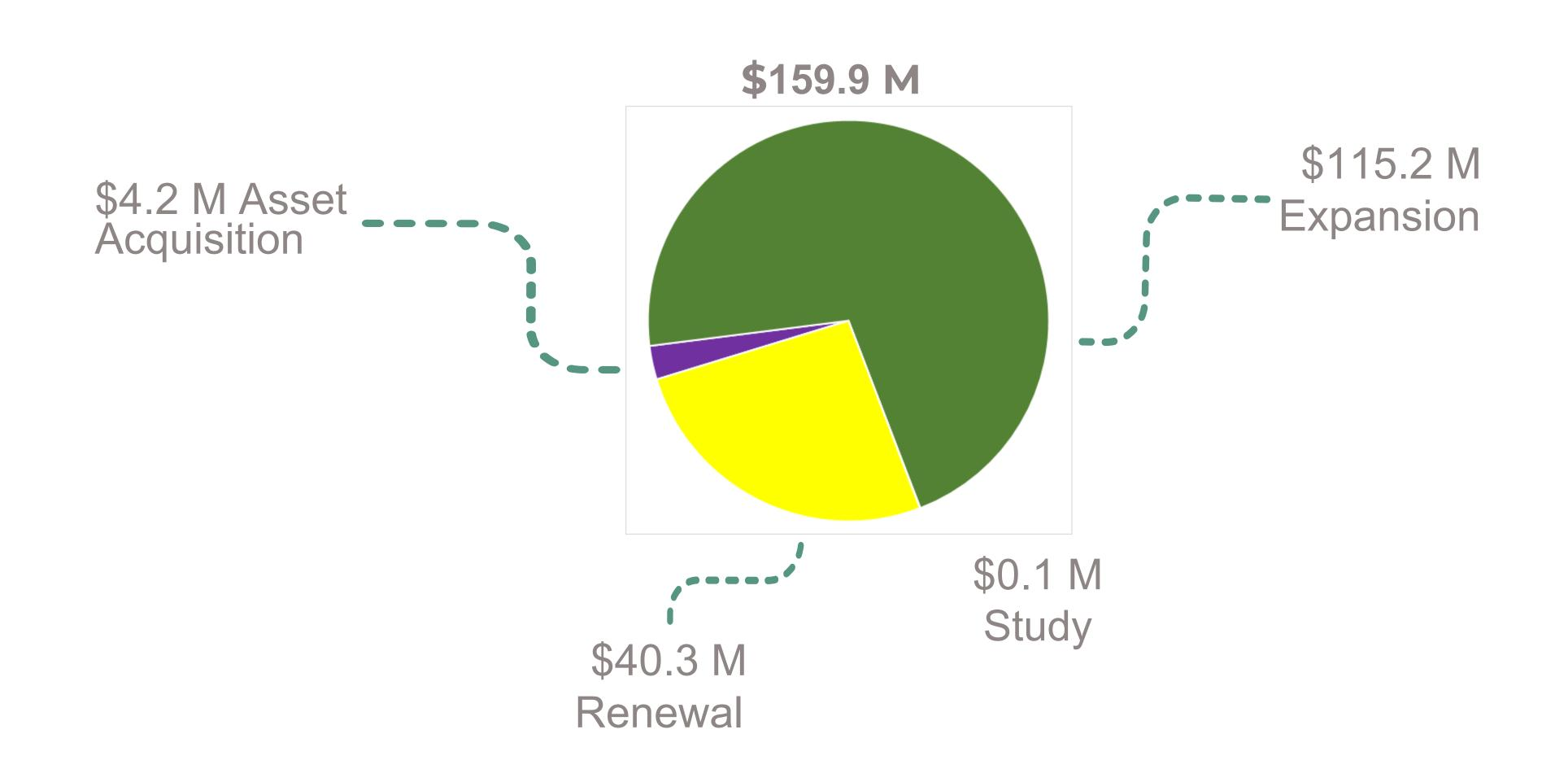
,	
Taxing Authority	Mill Levy
School District	55.865
County Government Services +21.571	
County Abatements Levy + 0.115	
Foothills Gateway Inc. + 0.750	
County Government Total	22.436
City Government Services	9.797
Other Services (Water, Library, etc.)	6.142
Health/District Services	2.167
Total Mill Levy	96.407



### LARIMER COUNTY 2023 BUDGET BRIEF

# Capital Improvement Plan Highlights

# 2023 Capital Projects by Type



### FUNDED BY GENERAL FUND PROPERTY TAXES

EXPANSION	RENEWAL
Jail Improvement = \$6.2 M	IT Replacement - \$6.0 M
Criminal Justice Facilities Expansion - \$8.5 M	Facilities Replacement - \$3.8 M
New Fleet Campus - \$21.3 M	

#### FUNDED BY OTHER SOURCES

EXPANSION	RENEWAL	AQUISITIONS	STUDY
Improvements at The Ranch - \$23.6 M	Solid Waste - \$16.6 M	Open Space Acquisitions - \$3.4 M	Natural Resources - \$50K
Behavioral Health Facility - \$8.5 M	Fleet - \$5.9 M	Road & Bridge Acquisitions - \$0.8 M	
Widen C.R. 70 - \$12.8 M	Road and Bridge - \$2.0 M		