LARIMER COUNTY OFFICE OF PERFORMANCE, BUDGET & STRATEGY



AMERICAN RESCUE PLAN ACT (ARPA) UPDATE

March 20, 2023





Agenda

- 1. District Attorney Complex Case Prosecutor Position
- 2. Broadband Project Financing
- 3. Additional Community Project
- 4. Immediate Needs Grants Financial Update
- State & Local Fiscal Recovery Fund (SLFRF) Financial Update
- 6. Next Steps
- 7. Questions and Discussion



Broadband Project Financing

- City of Fort Collins IGA ready for signing \$3.58M
- Broadband Fund application submitted and ready to give presentation
- Capital Project Fund Grant schedule to open first week of May.
- USDA Reconnect Grant round 6 schedule for September (investigating Grant vs Loan Program)
- BEAD still expected to begin in early 2024



Broadband Project Estimated Revenue

| Total Projects: | | \$9,543,681 | | | | | | | | | |
|-----------------|------|----------------------------|-----------------|---------|--------------------------------|---------|-----------------------|---------|-----------------------------------|---------|-----------------------------|
| Count | Year | Annual Gross Revenue | Annual Op Ex | | Annual Reserve Set Aside | | Annual Net Revenue | | Annualized Income to County | | County Annualized ROI |
| 1 | 2024 | \$ 385,675 | \$ | 227,800 | \$ | 57,851 | \$ | 100,024 | \$ | 96,419 | 1.01% |
| 2 | 2025 | \$ 482,094 | \$ | 284,750 | \$ | 72,314 | \$ | 125,030 | \$ | 120,524 | 1.26% |
| 3 | 2026 | \$ 631,252 | \$ | 372,650 | \$ | 94,688 | \$ | 163,914 | \$ | 157,813 | 1.65% |
| 4 | 2027 | \$ 780,409 | \$ | 460,550 | \$ | 117,061 | \$ | 202,798 | \$ | 195,102 | 2.04% |
| 5 | 2028 | \$ 920,508 | \$ | 543,500 | \$ | 138,076 | \$ | 238,932 | \$ | 230,127 | 2.41% |
| 6 | 2029 | \$ 920,508 | \$ | 551,653 | \$ | 138,076 | \$ | 230,779 | \$ | 230,127 | 2.41% |
| 7 | 2030 | \$ 938,918 | \$ | 559,927 | \$ | 140,838 | \$ | 238,153 | \$ | 234,730 | 2.46% |
| 8 | 2031 | \$ 957,697 | \$ | 568,326 | \$ | 143,654 | \$ | 245,716 | \$ | 239,424 | 2.51% |
| 9 | 2032 | \$ 976,850 | \$ | 576,851 | \$ | 146,528 | \$ | 253,472 | \$ | 244,213 | 2.56% |
| 10 | 2033 | \$ 996,387 | \$ | 585,504 | \$ | 149,458 | \$ | 261,425 | \$ | 249,097 | 2.61% |
| 11 | 2034 | \$1,016,315 | \$ | 594,286 | \$ | 152,447 | \$ | 269,582 | \$ | 254,079 | 2.66% |
| 12 | 2035 | \$1,036,642 | \$ | 603,201 | \$ | 155,496 | \$ | 277,945 | \$ | 259,160 | 2.72% |
| 13 | 2036 | \$1,057,374 | \$ | 612,249 | \$ | 158,606 | \$ | 286,519 | \$ | 264,344 | 2.77% |
| 14 | 2037 | \$1,078,522 | \$ | 621,432 | \$ | 161,778 | \$ | 295,311 | \$ | 269,630 | 2.83% |
| 15 | 2038 | \$1,100,092 | \$ | 630,754 | \$ | 165,014 | \$ | 304,324 | \$ | 275,023 | 2.88% |
| 16 | 2039 | \$1,122,094 | \$ | 640,215 | \$ | 168,314 | \$ | 313,565 | \$ | 280,524 | 2.94% |
| 17 | 2040 | \$1,144,536 | \$ | 649,818 | \$ | 171,680 | \$ | 323,037 | \$ | 286,134 | 3.00% |
| 18 | 2041 | \$1,167,427 | \$ | 659,566 | \$ | 175,114 | \$ | 332,747 | \$ | 291,857 | 3.06% |
| 19 | 2042 | \$1,190,775 | \$ | 669,459 | \$ | 178,616 | \$ | 342,700 | \$ | 297,694 | 3.12% |
| 20 | 2043 | \$1,214,591 | \$ | 679,501 | \$ | 182,189 | \$ | 352,901 | \$ | 303,648 | 3.18% |

Average Revenue is \$250,000/year over first 20 years



Community Project Request

- Support for Behavioral Health Center of Excellence
- Partnership including Colorado State University, SummitStone Health Partners, the Northern Colorado Health Alliance, and Larimer County's Longview Behavioral Health Campus
 - Expansion of CSU curriculum offerings
 - Community based teaching with experiential training/learning
 - Research focus
 - Increased diversity within the behavioral health workforce
 - Expand workforce as well as provide continuing education
 - Request for 2-year implementation support: \$560,000

AMERICAN RESCUE PLAN ACT UPDATE – March 20, 2023

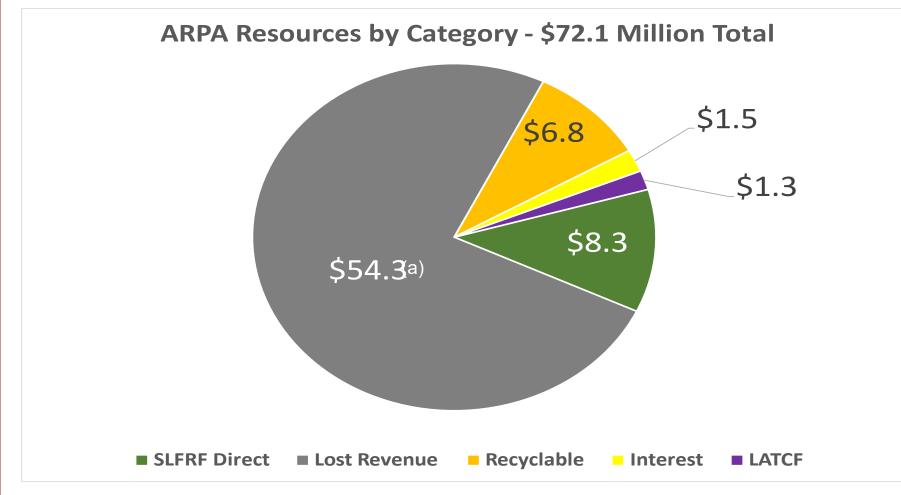


Immediate Needs Grants Financial Update

- Immediate Needs Grant Progress:
 - \$2.75 million in funding distributed*
 - \$309K remaining to be disbursed
 - 42 of 52 projects fully reimbursed*
 - 5 projects expire 3/31/23
 - 2 projects expire 6/30/23
 - 4 projects expire 12/31/23

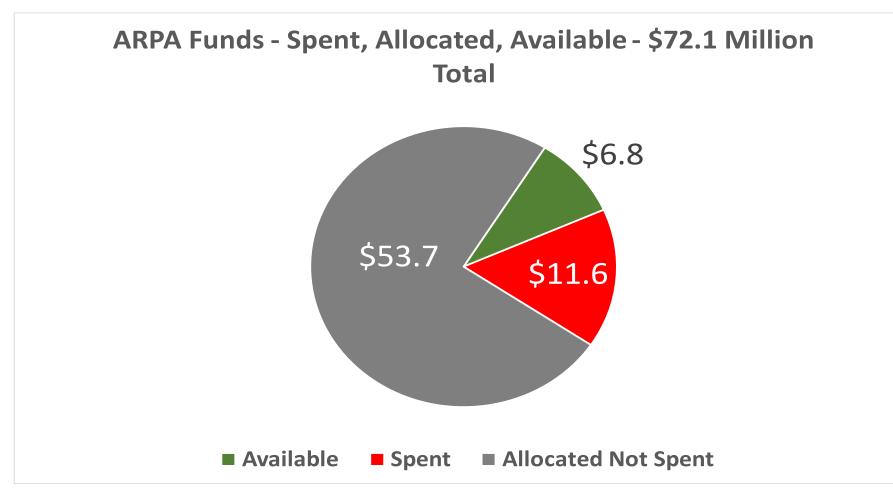






As of March 17, 2023 (a) = Behavioral Health Phase 2 switched to Lost Revenue





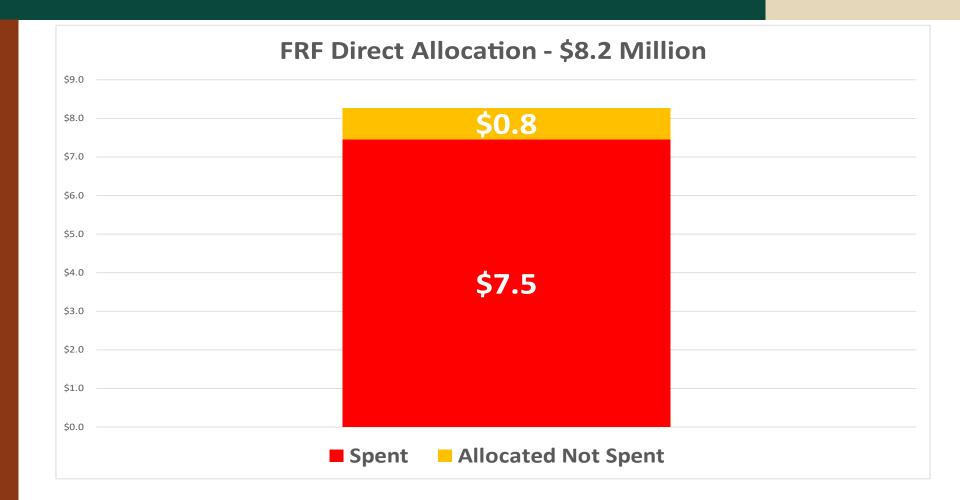


Year-to-date Non-Recyclable Expenses*:

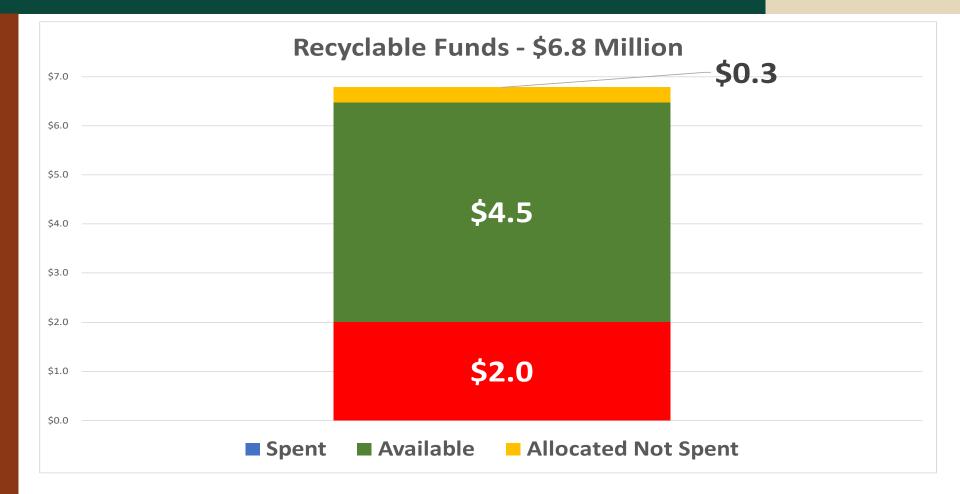
| Category | Item | Amount Spent YTD |
|-----------------------|--|------------------|
| Various | Immediate Needs Grants | \$2,754,500 |
| Public Safety Payroll | Comm Justice Alternatives Payroll | \$1,992,000 |
| Supplemental Pay | Public Safety Supplemental & Retention Pay | \$1,785,000 |
| Infrastructure | Broadband Projects | \$1,307,000 |
| Government Operations | Comm Justice Alternatives Revenue Deficit | \$1,000,000 |
| Economic Impacts | Parklane Mobile Home Park Contribution | \$1,000,000 |
| Various | Regional Projects | \$1,000,000 |
| Health Impacts | Jail Inmate Medical Care | \$390,100 |
| All Others | | \$348,100 |
| TOTAL | | \$11,576,700 |

* = As of March 17, 2023

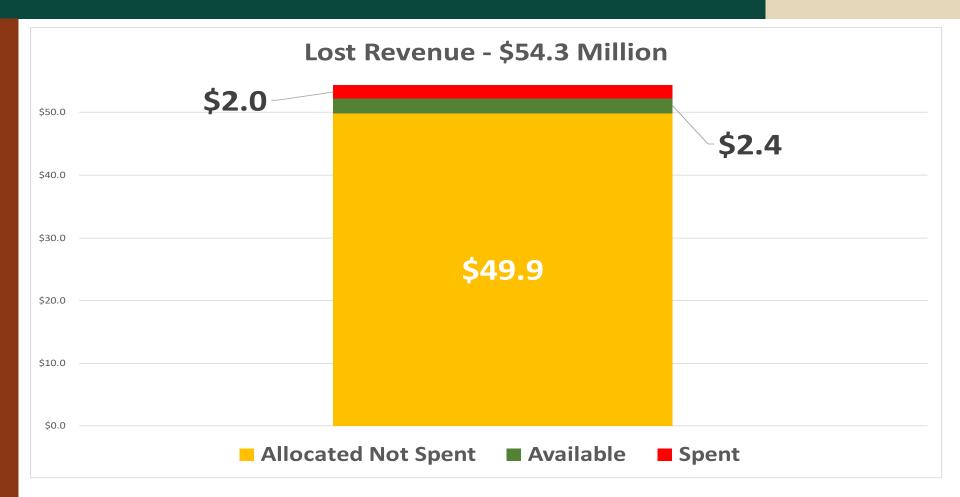




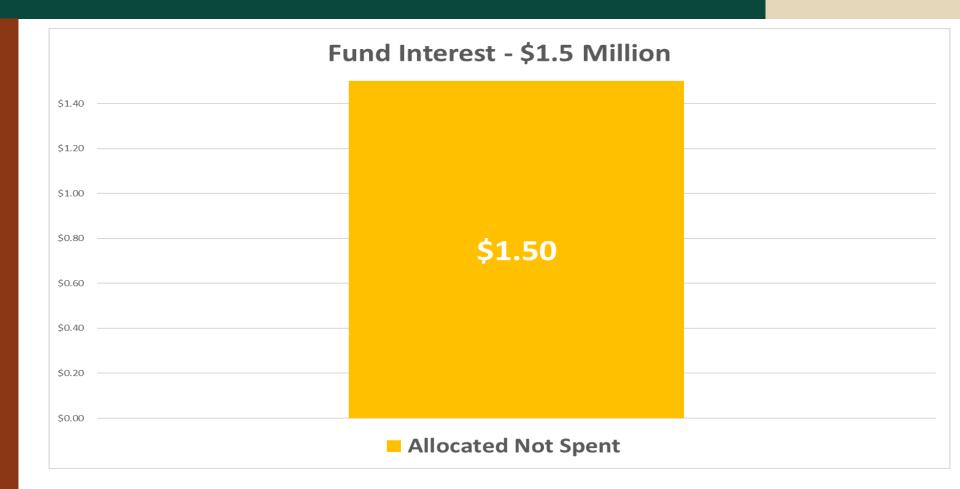












As of March 17, 2023



Local Asst & Tribal Consistency Fund - \$1.3 Million



Allocated Not Spent

As of March 17, 2023

LARIMER

Next Steps & Additional Info

- Next ARPA Work Session is schedule for April 19th
 - Move meetings to quarterly?
- 2022-2023 Carryover Work Session is March 27th
- Celebration Event in Progress
- 2023 1st Quarter Project & Expenditure Report due April 30th
- 2022 Lost Revenue provision will be calculated soon
- 2022 LACTF Annual Report has been submitted (\$0 expended)
- Energy Efficiency & Conservation Block Grant program information sheet submitted to U.S. Department of Energy

AMERICAN RESCUE PLAN ACT UPDATE – March 20, 2023



QUESTIONS AND DISCUSSION

• Thank you!